

Q1 2020 Earnings Presentation

Dietmar Siemssen, CEO Bernd Metzner, CFO Duesseldorf, April 9, 2020



Disclaimer

- This presentation may contain certain forward-looking statements, including assumptions, opinions and views of the Company or cited from third party sources. Various known and unknown risks, uncertainties and other factors could cause the actual results, financial position, development or performance of the Company to differ materially from the estimations expressed or implied herein.
- The Company does not guarantee that the assumptions underlying such forward-looking statements are free from errors nor does the Company accept any responsibility for the future accuracy of the opinions expressed in this presentation or the actual occurrence of the forecast development.
- No representation or warranty (express or implied) is made as to, and no reliance should be placed on, any information, including projections, estimates, targets and opinions, contained herein, and no liability whatsoever is accepted as to any errors, omissions or misstatements contained herein, and, accordingly, none of the Company or any of its parent or subsidiary undertakings or any of such person's officers, directors or employees accepts any liability whatsoever arising directly or indirectly from the use of this document.



Agenda

1 Operational Update

2 Financial Update

3 Guidance



Key Take-aways Q1 2020

- Q1 performance according to plan
 - ☐ Reported Revenues of EUR 304 m
 - Adjusted EBITDA of EUR 51 m
- Minor impact from Covid-19 on operations in Q1
- The Pandemic takes attention and is well managed; resilience of our business model becomes evident
- On track to deliver our Guidance for 2020
- Secured refinancing of EUR 190 m promissory loan with maturity in Nov 20

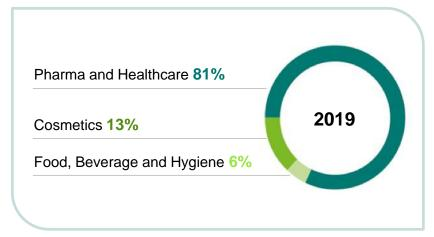




Our Business Model confirms its Robustness in Times of Crisis

- Our role as key supplier for Pharma and Healtcare makes us resilient
- We are seen as essential manufacturer in all relevant jurisdictions
- Global footprint with 37 plants in 14 countries reduces the "cluster risk" of few centralized global plants
- Sufficient liquidity buffer: Currently around EUR ~110 m headroom with high discretionary spent potential to be managed

Revenue split by end market



Global plant network





The four most important Aspects during the Pandemic

- Business Continuity
- Demand / Customers
- 3 Supply Chain
- 4 Balance Sheet Strength





Business Continuity: We are essential for critical Infrastructure

- Ensuring the health and safety of our employees is our priority
- Global pandemic plan activated with dedicated crisis teams at the end of February
- Hygiene rules, travel and visitor bans, containment of groups, home office where applicable
- Our plants are regarded as essential manufacturers in all countries
- We live up our responsibility for pharma and healthcare
- Our plants are fully operational and running
 We ensure our business continuity to provide essential products for pharma and healthcare



Guarantee Business Continuity for our Customers

Supply Side

- No shortage of raw materials, cullets, granulate, glass tubes
- Key suppliers of us also defined as essential manufacturer
- We work very closely with all our supply chain partners

Demand Side

- Our customers are essential in critical infrastructure in all countries, i.e. Pharma and Health Care Industry
- Additional demand in Pharma packaging as an opportunity
- High demand for packaging in Food, Beverage and Hygiene

Balance Sheet Strength

Sufficient sources of liquidity available

Financial headroom of EUR ~110 m

Cost and capex phasing adjustments if necessary



The Pandemic needs Management Attention; nevertheless the Focus on the long-term profitable Growth Story is unchanged





Agenda

1 Operational Update

Financial Update

3 Guidance



Q1 2020 - robust as expected

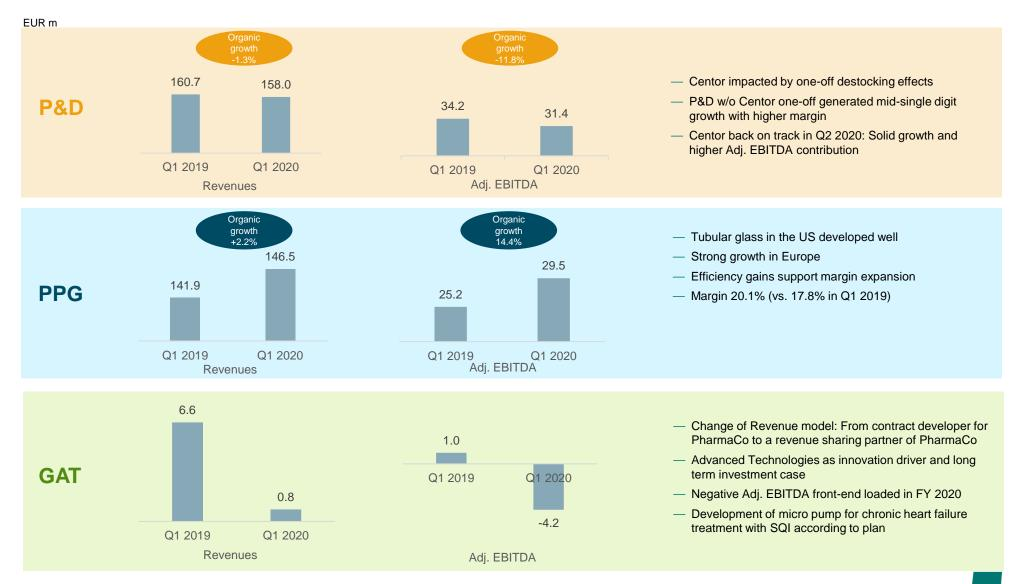
(EUR m)	Q1 2020	Q1 2019	YoY	Analysis
Revenues	303.9	308.5	-1.8% ²⁾	Due to revenue model change at Sensile
Adj. EBITDA	51.1	53.6 ¹⁾	-8.9% ²⁾	Due to revenue model change at Sensile
One-off effects	-1.1	0.1		
EBITDA	50.0	53.7 ¹⁾		
Depreciation, amortization & impairment	-38.2	-37.0		
Net finance expense	-4.9	-7.0		Favourable refinancing in EUR
Income taxes	-2.7	-2.7		
Net income	4.2	7.0 ¹⁾		
Adjustment	+9.4	+10.3		
Adj. net income	13.6	17.3 ¹⁾		

^{1.} Excl. EUR 92.3m other operating income in connection with the derecognition of contingent purchase price components connected to the acquisition of Sensile Medical.

Organically, adjusted for exchange rate effects and acquisitions and divestments as well as regarding Adj. EBITDA excluding the effects from the first time application of IFRS 16.

Q1 2020 Divisions: Robust core business









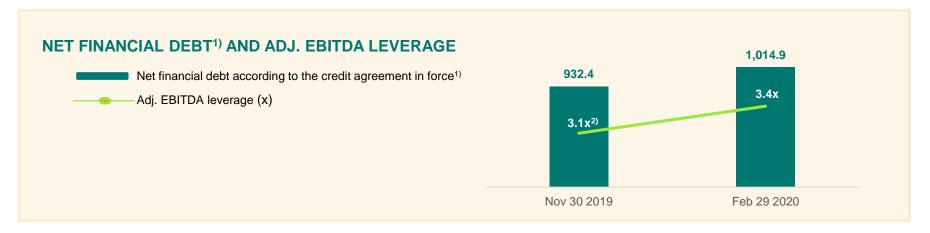
(EUR m)	Q1 2020	Q1 2019	Change	Analysis
Adjusted EBITDA	51.1	53.6 ¹⁾	-2.5	
Change in net working capital	-81.8	-49.4	-32.4	Phasing effects in Q1 with compensating quarters ahead
Capex	-32.3	-16.7	-15.6	Capex program according to plan
Net interest paid	-1.7	-2.7	+1.0	
Net taxes paid	-7.7	-8.2	+0.5	
Pension benefits paid	-2.7	-2.6	-0.1	
Other	-2.8	-3.1 ¹⁾	+0.3	
Free cash flow before M&A	-77.9	-29.1	-48.8	

^{1.} Excl. EUR 92.3m other operating income in connection with the derecognition of contingent purchase price components connected to the acquisition of Sensile Medical.

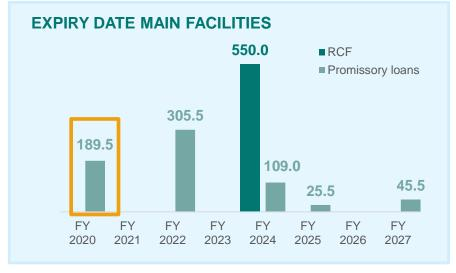
Q1 2020 Earnings 09/04/2020



End of Q1 2020: Financial Status Promissory Ioan of EUR 189.5m due Nov 2020



In EUR m	Nov 2019	Feb 2020
Revolving credit facility	302.3	369.6
Promissory loans (2017)	250.0	250.0
Promissory loans (2015)	425.0	425.0
Local borrowings	40.9	42.7
Cash and cash equivalents	(85.8)	(72.4)
Net financial debt according to credit agreement in force ¹⁾	932.4	1,014.9



^{1.} Without lease liabilities and liabilities from installment purchases.

^{2.} Excl. EUR 92.3m other operating income in connection with the derecognition of contingent purchase price components connected to the acquisition of Sensile Medical.



Status refinancing of promissory loan due Nov 2020 Already secured by firm bank credit commitment

KEY REFINANCING POINTS

- Planned: Issuance of new promissory loans
- Purpose: Redemption of promissory loans in the amount of EUR 189.5m maturing Nov 2020
- Timing: Opportunistically

SECURE REFINANCING

- Safeguarding the redemption of promissory loans maturing in Nov 2020 in a volatile market environment
- Firm credit commitment by core banks to secure refinancing in the amount of EUR 190.5m
- Maturity: 24 month starting from April 2020

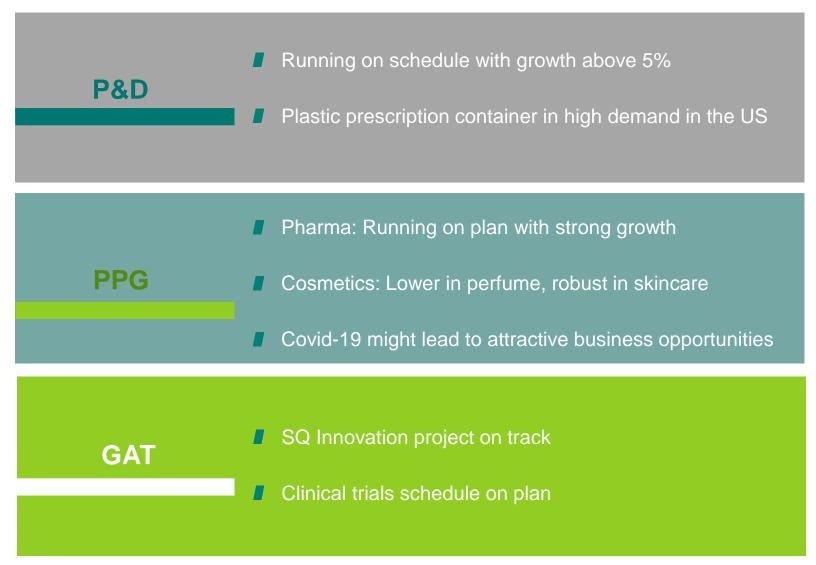


Agenda

- 1 Operational Update
- 2 Financial Update
- 3 Guidance

Outlook Q2 2020







Guidance confirmed



^{1.} Including a positive effect of EUR 9m to EUR 11m from the transition to IFRS 16.



Our Priorities



Guarantee Business Continuity



Deliver according to plan



Be prepared for the day after tomorrow



Financial Calendar 2020



FINANCIAL CALENDAR				
June 24, 2020	Annual General Meeting 2020			
July 14, 2020	Publication 2nd Quarter 2020			
October 13, 2020	Publication 3rd Quarter 2020			
End of 2020	Capital Markets Day			

